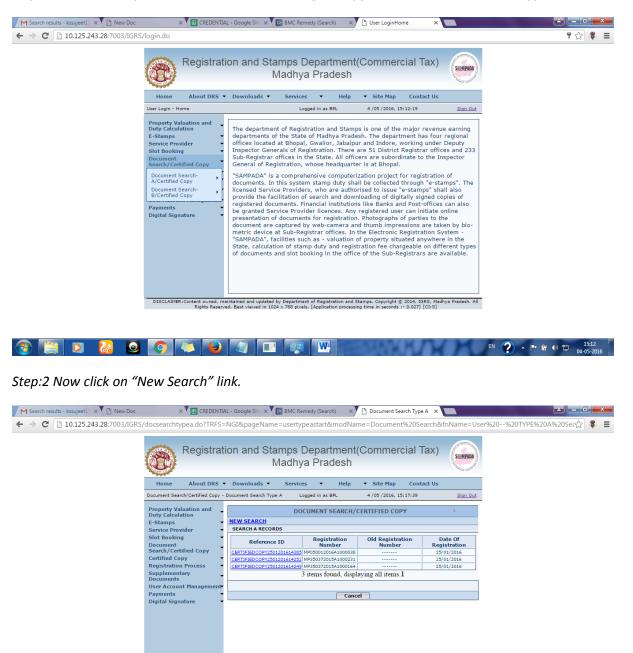
Document search:- There are two type of document search available in the SAMPADA application

- 1. Document search A Used if user know e-registered document number
- 2. Document search B- Used if user don't know e-registered document number

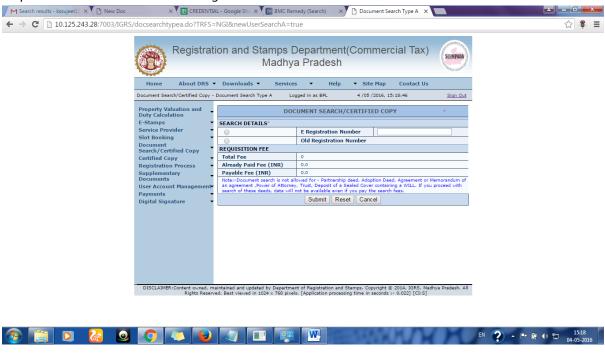
Document search A:-

Step:1 PI select the option "Document search/certified copy" and click on "doc search type A"



DISCLAIMER: Content owned, maintained and updated by Department of Registration and Stamps. Copyright © 2014, IGRS, Madhya Pradesh. All Rights Reserved. Best viewed in 1024 x 768 pixels. [Application processing time in seconds :- 0.015] [CI:5]

Step:3 PI click on radio button "E-registration Number".



Step:4 PI enter your document number in the text field and click on "submit" button.



DOCUMENT SEARCH/CERTIFIED COPY								
SEARCH CONFIDENTIAL D	ETAILS							
Reference ID		CERTIFIED	COPY0405201615098					
REGISTRATION DETAILS								
e Registration Number MP050012			016A1000254					
Estamp Code 010		01010523	1010523042016000058					
Application Number	er 23041600		0062					
TRANSACTING PARTY DE	TAILS							
BUYER-SELF DETAILS								
Organization Name	test		Authorized Person Name	test				
Address	test		District	BH	BHOPAL			
State	Madhya Pradesh		Country	IN	INDIA			
Phone Number	-		Mobile Number	99	9999999999			
SELLER-SELF DETAILS								
First Name	test		Middle Name		test			
Last Name	test							
Gender	M		Age	33	}			
Father's Name	test		Mother's Name					
Spouse Name			Caste					
Religion			Nationality		test			
Physically Challenged			,					
Address	test		City	BH	HOPAL			
State	Madhva Pradesh		Country	IN	INDIA			
Postal Code			Phone Number					
Mobile Number	988888888		Primary Email Address	ste@test.com				
Photo ID Proof	ZXZ		,					
Share of Property(%)								
PROPERTY DETAILS								
District	BHOPAL		Tehsil	HUZUR				
			Sub Area Type		NAGAR NIGAM			
Type Of Area	URBAN AREA				BHOPAL			
Vikas Khand			D T 6: 1					
(development block)			R. I. Circle					
Ward/Patwari Halka	AYODHYA NAGAR 68		Ward/patwari Halka Name	AMRAT ENCLAVE				
Address	00		test					
Property Type			PLOT					
PROPERTY MAP								
View Property Map								
OTHER DETAILS								
Document Details		View First P	age Of Registered Deed Doc					
REQUISITION FEE								
Total Fee		2						
Already Paid Fee (INR)			0.0					
Payable Fee (INR)				0.0				
Download Certified Copy   Cancel								
	Download Certified Copy Caricer							

Step:5 Now you can see the Parties and property details.

Step:6 If you want to see the property map than PI click on "View Property Map" link

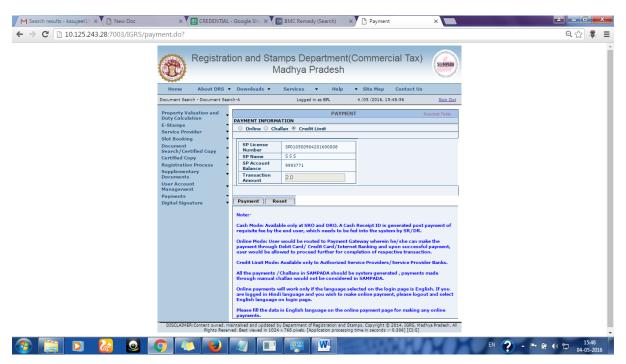
Step:7 If you want to see the property map than PI click on "View First Page Of Registered Deed Doc" link

Step:8 Now if you want to download the Certified copy of the document than PI click on "Download Certified Copy".

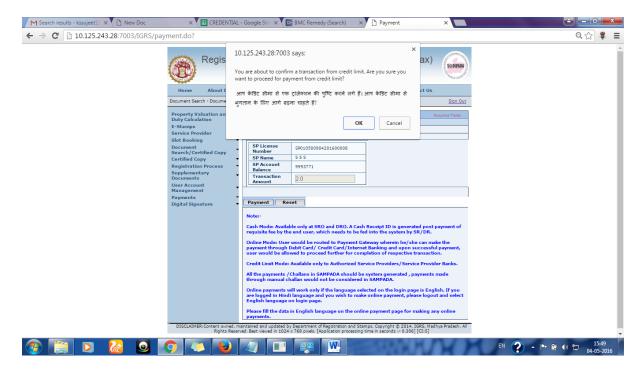




Step:9 PI pay the required fee to download the certified copy either by "online" or "challan" or by "credit limit", here we select the "credit limit" option.



Step:10 Pl click on "Payment" button.



Step:11 click on "Ok" button.

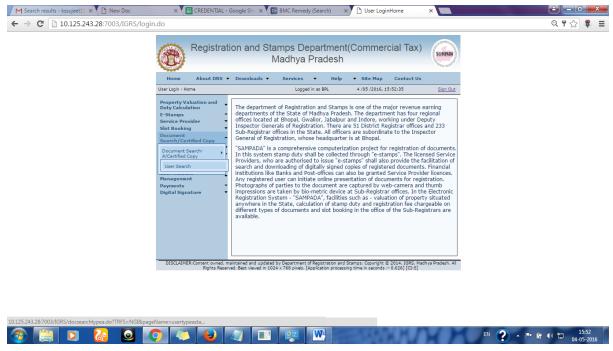




Step:12 payment process completed successfully.

Step:13 Now again login with user id and password.

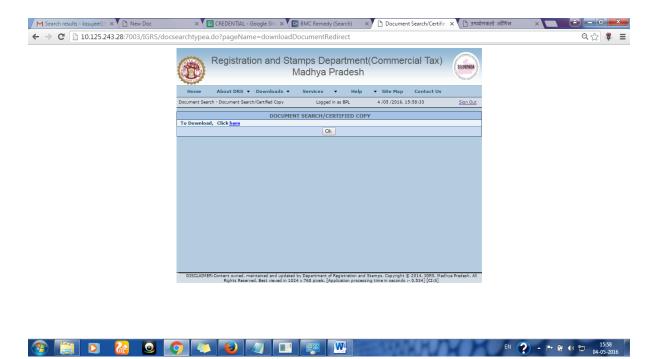
Step:14 Now again select "Document search/certified copy" option and click on "doc search type A" as shown in below screen.



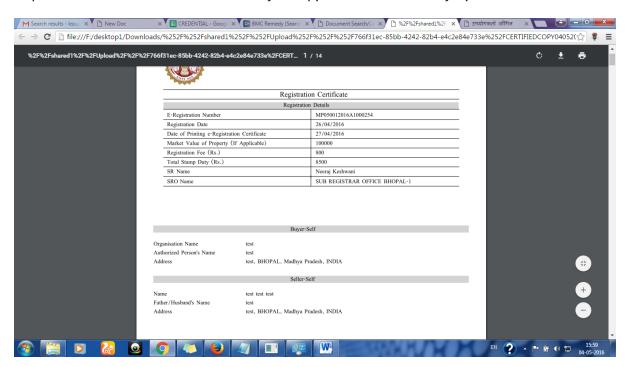
Step:15 Pl click on "Reference ID" following below screen will be shown by the application.



Step:16 Now click on "download certified copy" link.

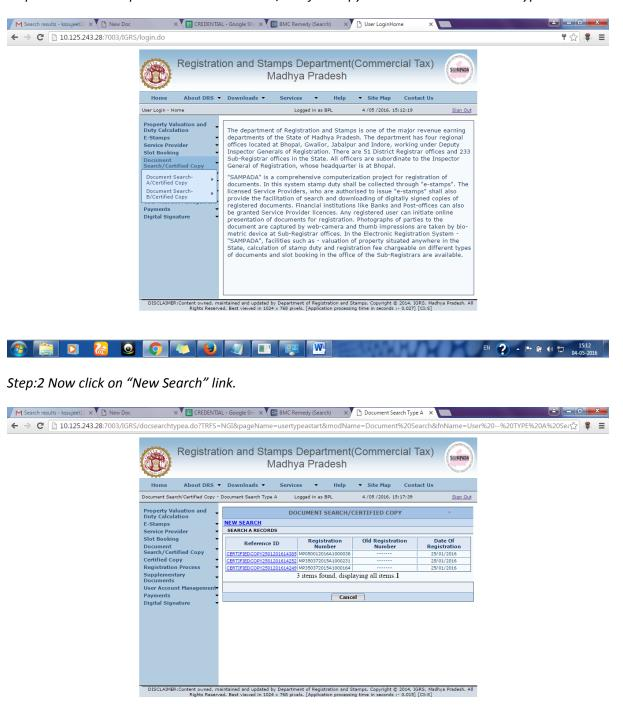


Step:17 now click on "click here" link. Certified copy downloaded successfully.



## Document search B:-

Step:1 PI select the option "Document search/certified copy" and click on "doc search type B"



W

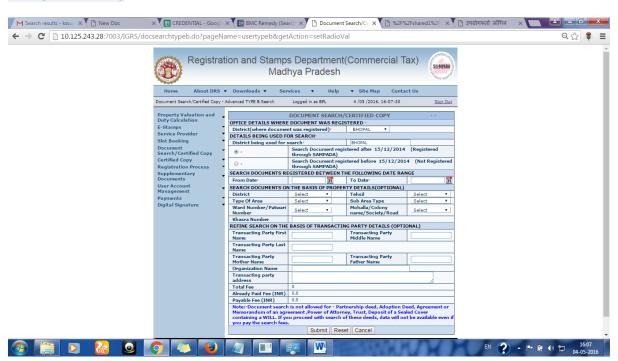
EN ? 15:17

Step:3 PI Select the district from drop down option where document was registered.





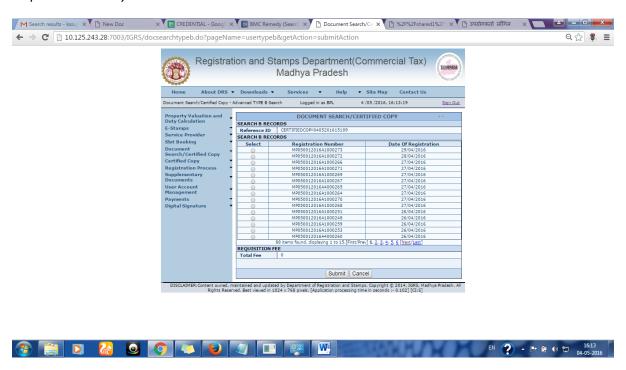
Step:4 Pl select the radio button "Search Document registered after 15/12/2014 (Registered through SAMPADA)".



Step:5 Pl select duration in which your document was registered ( from and to date , from date option.)

Step:6 If you know the remaining details like ward /patwari or gram/moholla/colony or parties details than PI enter the same and click on "submit" button .(these are optional field)

## Step:7 Now select your document number and click on "submit" button.



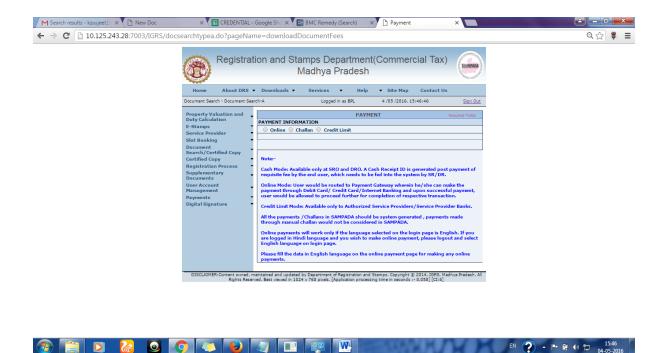
	DOCUMENT SEA	ARCH/CERTIFIED COPY				
SEARCH CONFIDENTIAL I		men, central and con t				
Reference ID		EDCOPY0405201615098				
REGISTRATION DETAILS						
e Registration Number MP050012016A1000254						
Estamp Code		042016000058				
Application Number						
TRANSACTING PARTY DE						
BUYER-SELF DETAILS	INILO					
Organization Name	test	Authorized Person Name	test			
Address	test	District	BHOPAL			
State	Madhva Pradesh	Country	INDIA			
Phone Number		Mobile Number	9999999999			
SELLER-SELF DETAILS		Troblic Humber				
First Name	test	Middle Name	test			
Last Name	test	THE STATE OF THE S				
Gender	M	Age	33			
Father's Name	test	Mother's Name				
Spouse Name		Caste				
Religion		Nationality	test			
Physically Challenged		reactionality	1000			
Address	test	City	BHOPAL			
State	Madhya Pradesh	Country	INDIA			
Postal Code	induliya madasii	Phone Number	2110271			
Mobile Number	9888888888	Primary Email Address	ste@test.com			
Photo ID Proof	ZXZ	Frilliary Cilian Address	See grestreom			
Share of Property(%)	EnE					
PROPERTY DETAILS						
District	BHOPAL	Tehsil	HUZUR			
			NAGAR NIGAM			
Type Of Area	URBAN AREA	Sub Area Type	BHOPAL			
Vikas Khand		R. I. Circle				
(development block)		THE CIT CIT				
Ward/Patwari Halka	AYODHYA NAGA 68	Ward/patwari Halka Name	AMRAT ENCLAVE			
Address		test				
Property Type		PLOT				
PROPERTY MAP						
View Property Map						
OTHER DETAILS						
Document Details	View Firs	t Page Of Registered Deed Doc				
REQUISITION FEE						
Total Fee	2					
Already Paid Fee (INR)	0.0					
Payable Fee (INR)	0.0					
Download Certified Copy   Cancel						

Step:8 Now you can see the Parties and property details.

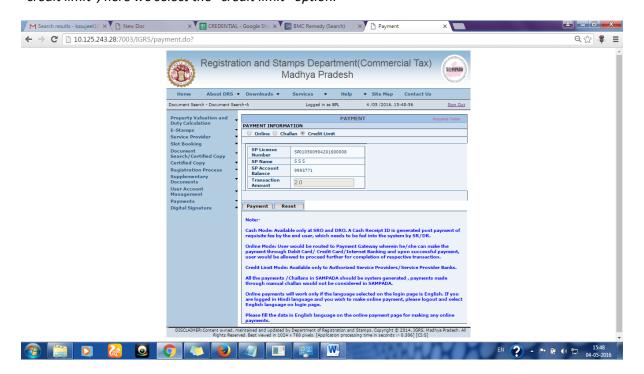
Step:9 If you want to see the property map than PI click on "View Property Map" link

Step:10 If you want to see the property map than PI click on "View First Page Of Registered Deed Doc" link


Step:11 Now if you want to download the Certified copy of the document than PI click on "Download Certified Copy".



Step:12 Pl pay the required fee to download the certified copy either by "online" or "challan" or by "credit limit", here we select the "credit limit" option.



Step:13 Pl click on "Payment" button.



Step:14 click on "Ok" button.

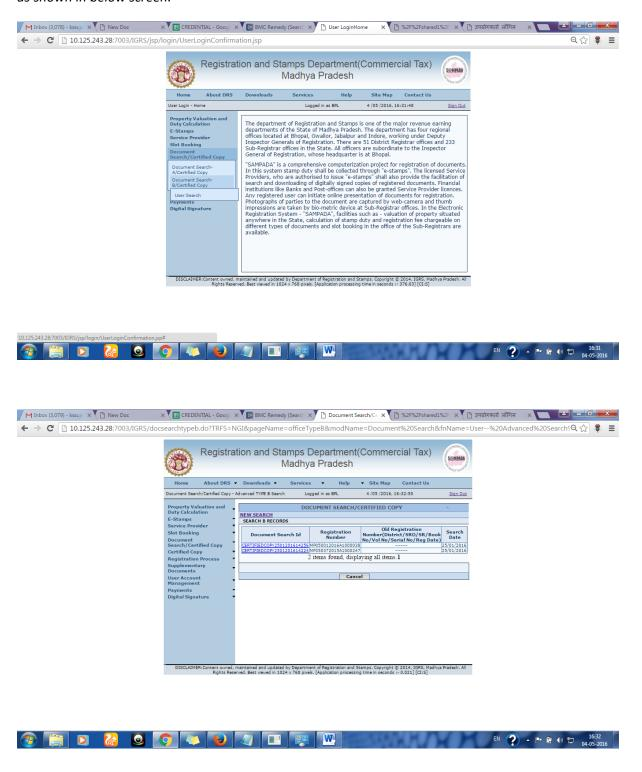




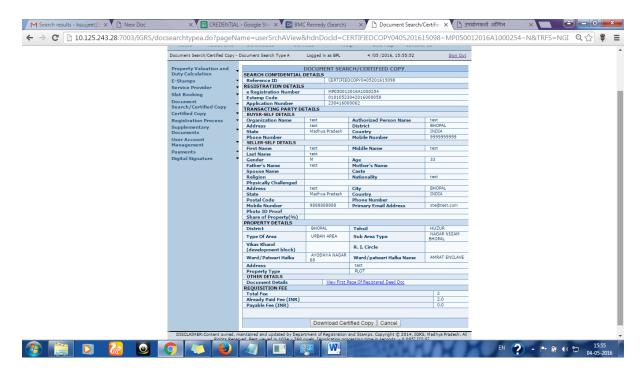
Step:15 payment process completed successfully.

Step:16 Now again login with user id and password.

Step:17 Now again select "Document search/certified copy" option and click on "doc search type B" as shown in below screen.



Step:18 Pl click on "Reference ID" following below screen will be shown by the application.



Step:19 Now click on "download certified copy" link.



Step:20 now click on "click here" link. Certified copy downloaded successfully.

