

Area 2b: Online Single Window System

41: Design and implement an online system for filing of EM Part I and Part II under The Micro, Small and Medium Enterprises Development Act, 2006

Response: Yes

Remarks:

EM Part I and Part II has been discontinued since August 2015, it is substituted by Udyog Aadhar where in Entrepreneur can apply for Udyog Aadhaar online. Entrepreneur can register for Udyog Aadhar through http://di.maharashtra.gov.in/English/index.html

Also, as seen in the screenshots below, filing of EM Part I and Part II is provided as a service through a single window system.

Log into the website: https://maitri.mahaonline.gov.in/Login/Login

Supporting Documents:

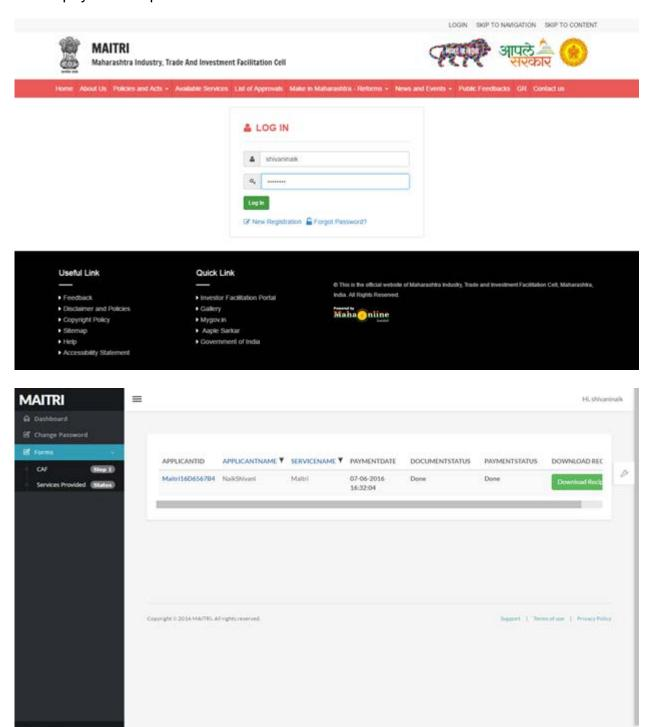
Please find below the step-by-step process for online application:

1. The investor enters the URL: https://maitri.mahaonline.gov.in



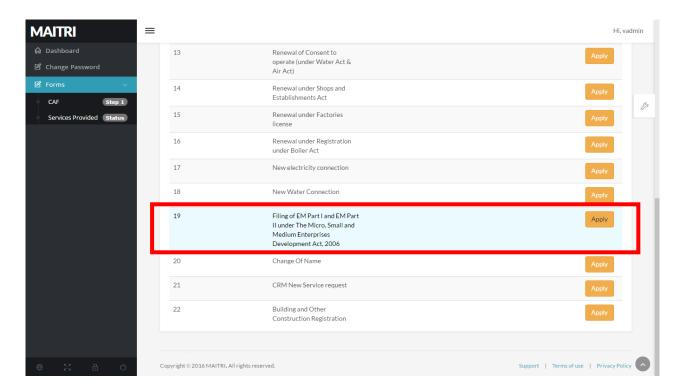


2. The applicant registers on MAITRI and submits a populated CAF along with a payment as per his investment bracket.



3. On clicking the Services Provided tab on the left hand dashboard, he is transferred to a page with the list of 19 services which he can apply via MAITRI, 'Filing of EM Part I and Part II' is one of the services.





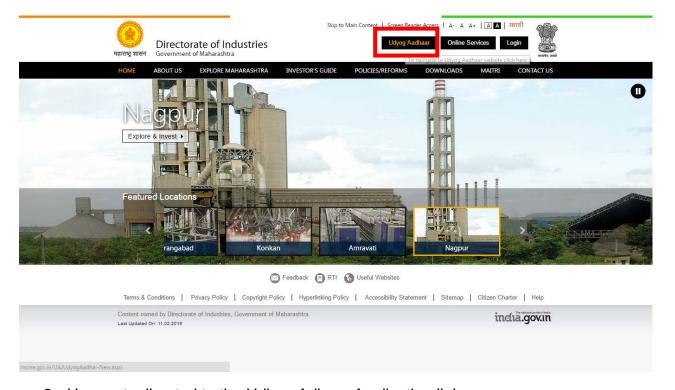
4. Applicant gets directed to the Udhyog Adhaar website.





Enterprises Social Category Wise(SC)	/	GUJARAI	88/99	68981	19068	/50	
	8	HARYANA	9292	5847	3240	205	
Manufacturing Enterprises Social Category Wise(SC)	9	HIMACHAL PRADESH	1635	1189	416	30	
Services Enterprises Social Category Wise(SC)	10	JAMMU AND KASHMIR	1330	1197	126	7	
	11	JHARKHAND	36502	35366	1088	48	
Enterprises Social Category Wise(ST)	12	KARNATAKA	23388	18084	5070	234	
Manufacturing Enterprises Social Category Wise(ST)	13	KERALA	16648	14174	2391	83	
	14	MADHYA PRADESH	47335	42778	4403	154	Ш
Services Enterprises Social Category Wise(ST) Enterprises Social Category Wise(OBC)	15	MAHARASHTRA	81160	61296	18994	870	П
	16	MANIPUR	3112	2538	566	8	П
	17	MEGHALAYA	17	11	5	1	
Manufacturing Enterprises Social Category Wise(OBC)	18	MIZORAM	19	6	12	1	
	19	NAGALAND	53	32	21	0	
Services Enterprises Social Category Wise(OBC)	20	ODISHA	13384	11141	2159	84	
Enterprises with Date of Commencement	21	PUNJAB	10100	6900	3066	134	
	22	RAJASTHAN	51377	43853	7231	293	
Manufacturing Enterprises with 2 Digit National Industry Classification Code	23	SIKKIM	72	59	13	0	
	24	TAMIL NADU	93785	80400	13077	308	
Service Enterprises with 2 Digit National Industry Classification Code	25	TELANGANA	29878	18008	11650	220	
	26	TRIPURA	936	854	80	2	
Employment in Manufacturing Sectors	27	UTTAR PRADESH	101580	95022	6305	253	
	28	UTTARAKHAND	2891	2135	689	67	
Employment in Services Sectors	29	WEST BENGAL	26426	23708	2622	96	

5. Directorate of Industries, Government of Maharashtra website. Applicant needs to click on Udhyog Adhaar, which is highlighted in red.



6. User gets directed to the Udhog Adhaar Application link





भारत सरकार सुक्ष्म , लघु और मध्यम उद्यम मंत्रालय Ministry of Micro, Small & Medium Enterprises (AN ISO 9001:2008 CERTIFIED ORGANISATION)



A 00

National Portal for Registration of Micro, Small & Medium Enterprises

acilitation Council (MSEFC) in their State to redress their delayed payment grievance

Ease of doing business

Lot of suggestion are received by me, some of them are very interesting. Some people have suggested that the process of registration for small scale industries should be simple.

I will bring it to the notice of the government.

- Narendra Modi, Honbie Prime Minister

Report of the Kamath Committee on Financial Architecture of MSME sector, Chapter 8 (Para2), Universalization of Registration 7the proposed National MSME Portal can then require only a simple one-page registration form for MSMEs with a simplified set of Information and documents. With the growing penetration of mobile phones in the country and the incremental usage of data services on mobile devices, this portal should also be easily accessible through mobile platforms!

Ministry of Micro, Small and Medium Enterprises
Government of India
Launches

UDYOG AADHAAR



1563974



MSME Enterprise-Registered

More info

920771

Udyog Aadhaar (From Sept 2015)

More info 🖨

6. Postal Address / डाक का पता

Address of Communication

State / राज्य

District / जिला

Pin

Choose State/UT

2196902

Entrepreneur Memorandum (2007-2015)

More info

_ __

Guidelines for Filling the Online Udyog Aadhaar Form :-

1. Aadhaar Number/आधार संख्या

1. Aadhaar Number/आधार संख्या

Your Aadhaar Number/आधार संख्या

Your Aadhaar Number/अधार संख्या

Your Aadhaar Number/अधार संख्या

Your Aadhaar Number/अधार संख्या

Your Aadhaar Number/अधार संख्या

Your Aadhaar Reset

3. Social Category / सामाजिक वर्ग

© General / सामाज्य SC / अनुसूचित जाति ST / अनुसूचित जनजाति OBC / अन्य पिछड़ा वर्ग

4. Name of Enterprise / उद्यम का नाम

Name of Enterprise

5. Type of Organisation / संगठन के प्रकार

Type of Organisation / संगठन के प्रकार

MSME unit can approach Micro Guidelines for Filling the Online Udyog Aadhaar Form :-A. EM-I has been abolished. Need not file through Udyog Aadhaar. B. Udyog Aadhaar (UA) is for running units. No need to apply for upcoming units 1. Aadhaar Number - 12 digit Aadhaar number issued to the applicant should be filled in the appropriate field. 2. Name of Owner- The applicant should fill his/her name strictly as mentioned on the Aadhaar Card issued by UIDAL E.g. if Raj Pal Singh has his name as Raj P. Singh, the same should accordingly be entered if the name does not match with the Aadhar Number, the applicant will not be able to fill the form further. To Validate Aadhar:1. Validate Aadhar-The applicant must click on Validate Aadhaar button for verification of Aadhaar, after that only user can fill the form further 2. Reset-The applicant can click on reset button to clear the field of Aadhaar No and Name of the owner for 3. Social Category- The Applicant may select the Social Category (General, Scheduled Caste, Scheduled Tribe or Other Backward Castes (OBC). The proof of belonging to SC, ST or OBC may be asked by appropriate authority, if and when required. 4. Name of Enterprise- The Applicant must fill the name by which his/her Enterprise is known to the 4. Name of Enterprise: The Applicant must in the name by winder instead : Enterprise is admitted to customers/public and is a legial entity to conduct business. One applicant can have more than one enterprises doing business and each one can be registered for a separate Udyog Aadhaar and with the same Aadhaar Number as Enterprise 1 and Enterprise 2 etc. 5. Type of Organization- The Applicant may select from the given list the appropriate type of the organisation for his/her enterprise. The Applicant must ensure that he/she is authorised by the legal entity (i.e. enterprise being registered for Udyog Aadhaar) to fill this online form. Only one Udyog Aadhaar number shall be issued for each Postal Address- The Applicant should fill in the appropriate field the complete postal address of the Enterprise including State, District, Pin code, Mobile No and Email. 7. Date of Commencement- The date in the past on which the business entity commenced its operations may

7. Date of Commencement- The date in the past on which the business entity commenced its operations may be filled in the appropriate field.

8. Previous Registration Details(if any)- If the Applicant's enterprise, for which the Udyog Aadhaar is being applied, is already issued a valid EM-I/II by the concerned GM (DIC) as per the MSMED Act 2006 or the SSI registration prevailing prior to the said Act, such number may be mentioned in the appropriate place.


9. Bank Details- The Applicant must provide his/her bank account number used for running the Enterprise in the appropriate place. The Applicant must also provide the IFS Code of the bank's branch where his/her mentioned account busing. The IFS Code is now a day principle on the Change Deaks is provided by the bank. Historyalushi, Iffer.



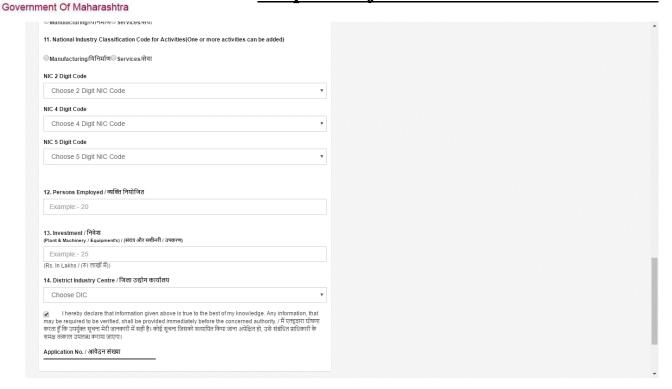
Government Of Maharashtra

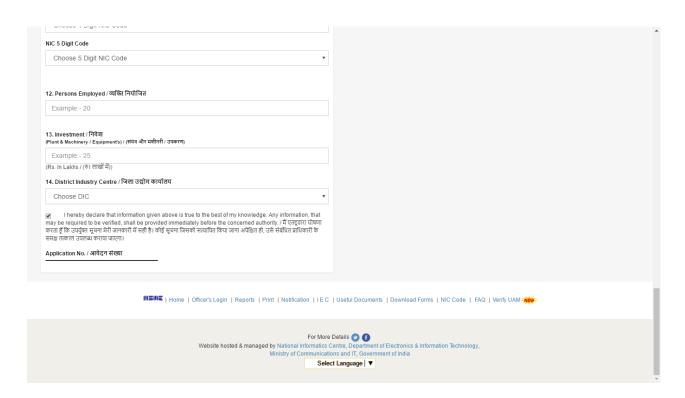
Business Reform Action Plan 2016 Response by Government of Maharashtra

District / जिला	applied, is already issued a valid EM-I/II by the concerned GM (DIC) as per the MSMED Act 2006 or the SSI			
Choose District	registration prevailing prior to the said Act, such number may be mentioned in the appropriate place.			
Pin	9. Bank Details- The Applicant must provide his/her bank account number used for running the Enterprise in the appropriate place. The Applicant must also provide the IFS Code of the bank's branch where his/her mentioned account exists. The IFS code is now a days printed on the Cheque Books issued by the bank. Alternatively, if the			
Example:- 111111	Applicant knows the name of the Bank and the branch where his/her account is there, the IFSC code can be found from website of the respective Bank.			
Mobile Number / मोबाइल नंबर +91-	10. Major Activity- The major activity i.e. either "Manufacturing" or "Service" may be chosen by the			
Example: - 999999999	enterprise for Udyog Aadhaar. If your enterprise involves in both type of activities and if major work involves in Manufacturing and small portion of activity involves in Service sector then select your major activity two activities and activity involves in Service sector then select your major			
Email / ईमेल	activity type as "Manufacturing" and if major work involves in Services and small portion of activity involves in Manufacturing then select your major activity type as "Services"			
Example:- info@mail.com	11. National Industry Classification Code(NIC Code)- The Applicant may choose multiple National Industrial Classification-2008 (NIC) Codes to includes all their activities. Which means user can select multiple NIC code of Manufacturing and Service sector by clicking "Add More" button. If you want to add Manufacturing then select "Manufacturing" radiobutton and keep on adding by clicking "Add More" button otherwise if you			
7. Date of commmencement /उद्यम के प्रारंभ की तिथि(DD/MM/YYYY)				
	want to add Service then select "Services" radiobutton and keep on adding by clicking "Add More" button.			
	The NIC codes are prepared by the Central Statistical Organisation (CSO) under the Ministry of Statistics and Program implementation, Government of India.			
8. Previous EM1/EM2/SSI/UAM Registration Number, If Any / पिछले EM1 / EM2 / लघु उद्योग/UAM पंजीकरण संख्या, यदि कोई है	12. Person employed- The total number of people who are directly been paid salary/ wages by the enterprise may be mentioned in the appropriate field.			
© EM 1 © EM 2 © SSI © Previous UAM	13. Investment in Plant & Machinery / Equipment- While computing the total investment, the original investment (purchase value of Itlems) is to be taken into account excluding the cost of pollution control, research and development, industrial safety devices, and such other items as may be specified, by notification of RBI. If an enterprise started with a set of plant and machinery purchased in 2008 worth Rs. 70.00 lakh has procured.			
9. Bank Details / वैंक विवरण				
IFS Code / आईएफएस कोड	additional plant and machinery in the year 2013 worth Rs. 65.00 lakh, then the total investment in Plant & Machinery may be treated as Rs. 135.00 lakh.			
EXAMPLE:- SBIN0001624	14. DIC- The Applicant, based on the location of the Enterprise, has to fill in location of DIC. This Column will be			
Bank Account Number / बैंक खाता संख्या	active and show option only when there are more than one DIC in the district. In fact if there is only one DIC in the district system will automatically register you in the same DIC.			
Example:- 3047845896	15. Submit- The Applicant must click on Submit button to generate acknowledgment number.			
10. Major Activity of Unit / इकाई का प्रमुख गतिविधि				
○Manufacturing/विनिर्माण○ Services/सेवा				
11. National Industry Classification Code for Activities(One or more activities can be added)				
Manufacturing/विनिर्माण Services/सेवा				
MARINDA THERMODERAL NEET AND A STATE OF THE				









7. There have been 81,262 enterprises have been registered under Udyog Aadhar in state of Maharashtra



863

3150

621

23

3794



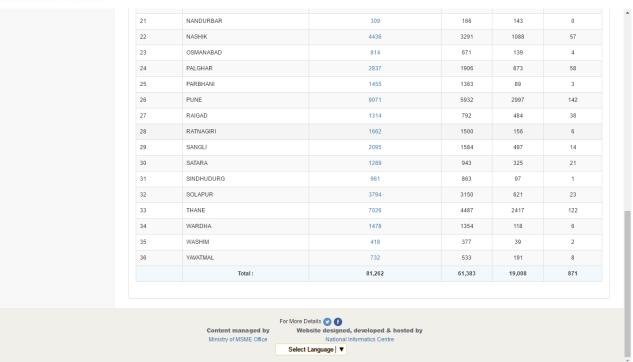
31

32

SINDHUDURG

SOLAPUR





8. MAITRI dashboard - Check the service no. 19

