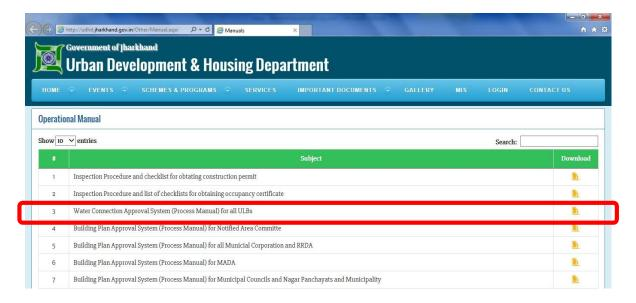


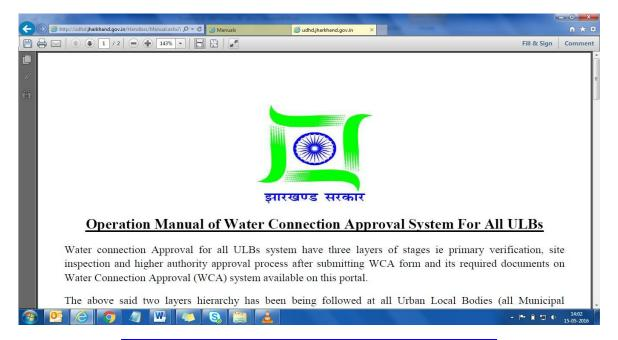
DIPP Point No. 190

Question	Remarks		
Area 7b: Obtaining water connection	Ans: Yes, information on the procedure and		
	comprehensive lists of all documents that need		
Ensure information on the procedure and	to be provided are available on the Dept.		
comprehensive lists of all documents that need	website at link given below.		
to be provided are available on the web site.	Nich		
	Note –		
	Urban Development and Housing		
	Development -Water Connection, Page 1-3		
	Department of Water Resource – Water		
	Allocation for Industrial Use, Page 4-6		
Urban Development and Housing Development URL:			
http://udhd.jharkhand.gov.in/Other/Manual.aspx			
Department of Water Resource URL:			
http://advantage.jharkhand.gov.in/SingleWindow/registrations/sop			

Note: The above links will bring the platform; the user should search the document through name of the document to get relevant document. As example, for water connection manual, file is "Water Connection Approval System (Process Manual) for all ULBs/IADAs".







Evidence of Operation Manual for Obtaining Water Connection

Water connection Approval for all ULBs system have three layers of stages ie primary verification, site inspection and higher authority approval process after submitting WCA form and its required documents on Water Connection Approval (WCA) system available on this portal.

The above said two layers hierarchy has been being followed at all Urban Local Bodies (all Municipal Corporations, all Municipal Councils, all Nagar Panchayats, all NACs (Notified Area Committee), all Municipality and Other ((RRDA (Ranchi Regional Development Authority), MADA (Mineral Area Development Authority), HMG Hazaribagh)

Particulars	Guidelines to avail water connection approval	
Primary Information for	Water connection Approval requires applicant to fill the online application form (
Applicant	WCA form) and upload required documents on Water Connection Approval (WCA)	
	system available on this portal.	
WCA System	Applicant is expected to fill up the form correctly on WCA System	
	Applicant is expected to submit following documents to counter clerk to avail the water connection approval such as 1. Last Payment receipt of Holding Tax if connection through Holding No.	
Required Documents to be uploaded for avail water connection approval	 Two ID Proofs (Driving License, LPG Connection Card, Ration Card, Electricity Bill, BSNL Phone Bill, Voter ID card, Registered Sale deed of related land purchase with mutation correction slip, UID/Adhaar card, Bank passbook with applicants, PAN card, Passport, Photo identity card issued by any govt. agency In Case of Apartment attach Occupancy Certificate In case of Applicant is Tenant then he/she should submit the Consent Letter from Landlord in the form of an affidavit In Case of Applicant belongs to BPL Category then he/she should submit the photocopy of BPL card/ BPL Number 	



Operation Manual of Water Connection Approval System For All ULBs

First Stage: Primary Verification		
Concerned Official	Duties and Responsibility	Expected Timeline
Dealing Officer (Primary Verification)	Dealing Officer of Water supply Department will scrutinize the basic information	48 hours



Second Stage: Site Inspection		
Concerned Official	Duties and Responsibility	Expected Timeline
Junior Engineer (Site Inspection)	Junior Engineer (JE) of respective ward will receive the request and go to filed for inspection and prepare the inspection report and send it along with proposal details to section head of water department	4 days



Third Stage: Higher Authority Approval Process		
Concerned Official	Duties and Responsibility	Expected Timeline
Section Head	Section head (water department head) will give the recommendation on the basis of JE's inspection report and forward the file to assistance engineer	48 hours
Assistant Engineer	Assistance engineer will check the technical background of water connecting process and forward the file to executive engineer	48 hours
Executive Engineer	Executive engineer will pass the final order for installation of water connection	48 hours



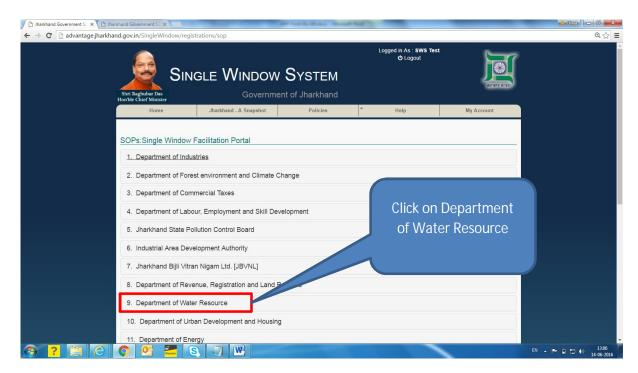
Implementation		
Concerned Person	Duties and Responsibility	Expected Timeline
Applicant	Applicant will arrange the plumber and buy meter with ISI	15 days
	certified and confirm to ULB by providing installation report	
	within 15 days after getting order of installation	

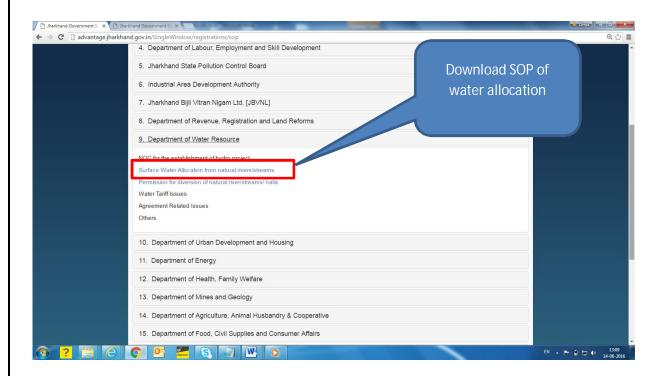


Department of Water Resource – Water Allocation for Industrial screenshot:











Water Allocation

