Department of Urban Development and Housing Development & Department of Water Resource Government of Jharkhand



DIPP Point No. 40

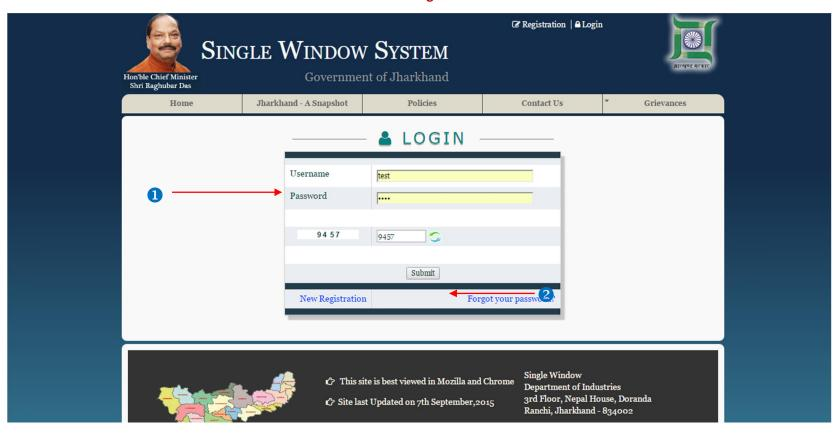
Question	Remarks					
Area 2b: Online Single Window System	Department of Urban Development and Housing Development Govt of Jharkhand has successfully integrated online Water Management (WM) System to Single Wind					
Recommendation 40: Ensure online water connection is provided as a service through the online single window system in a manner that allows online application, payments, tracking of status, approvals and issuance of the certificate(s)	 system (SWS). The system have addressed the requirement of DIPP points 40 as follows s; Online application of through single window system Online payment through single window system Online track the status of application through single window system Online availability (view & download) of approved water connection certificate through single window system Page No. 1-22 					
	Department of Water Resource Yes, water connection provided as a service through the online single window system in a manner that allows online filing, tracking of status, approvals					
	There is no payment required for getting allocation of water connection. Service is provided only through online system since last several months.					
	System allow for issuing certificate form online. This is recently developing system. Thus we are unable to show certificate					
	User ID: test Password: SWS@aja964 Page No. – 23-29					
URL: http://advantage.jharkhand.gov.in/Sii	ngleWindow/					

The step given below to be followed to call the above said features.



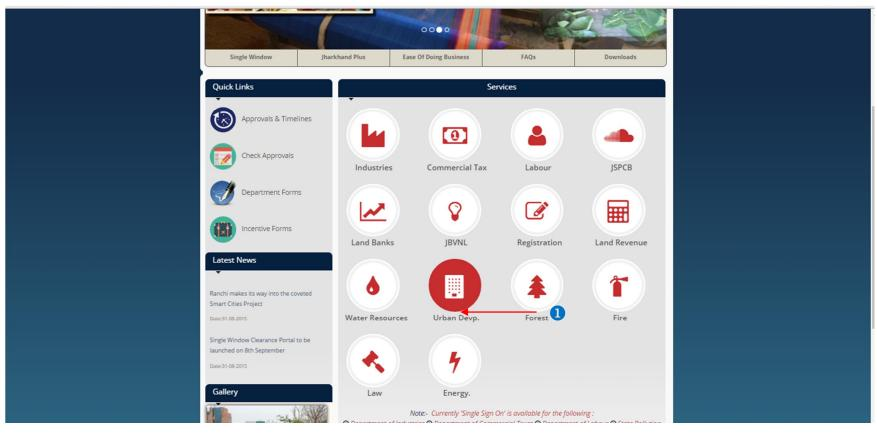
- ① Open your internet browser and login to the website advantage.jharkhand.gov.in
- 2 Click on Login/Registration button to enter the system dashboard with a valid user name and password. If new user, then make a new registration and login.

Login...



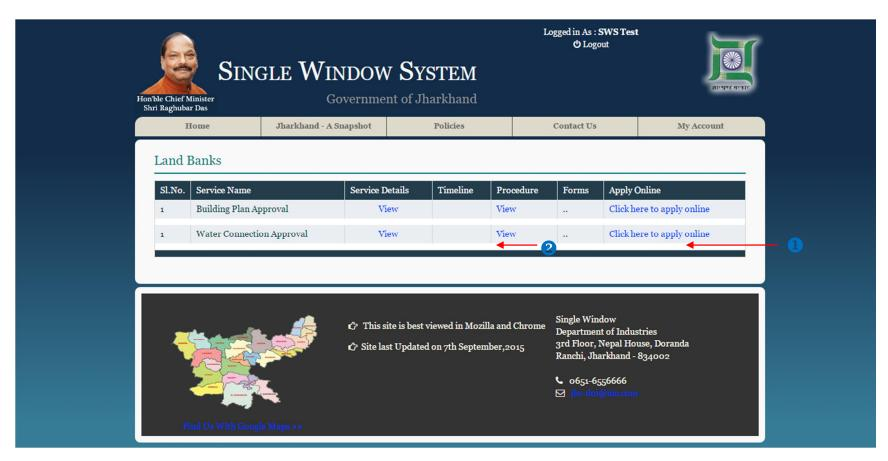
- 1 Enter the valid username and password.
- 2 Click on Submit button to go to the main menu page.

Dashboard...



Select your desired option, clicking on Urban Devp

Apply Online...



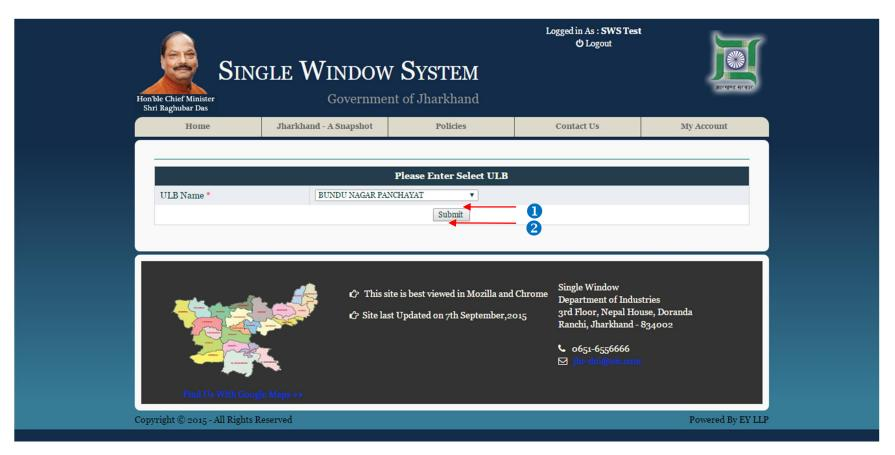
- Click on Click here to apply online to apply for new water connection by filling the required fields.
- 2 Click View to see the procedures.

Apply Online...



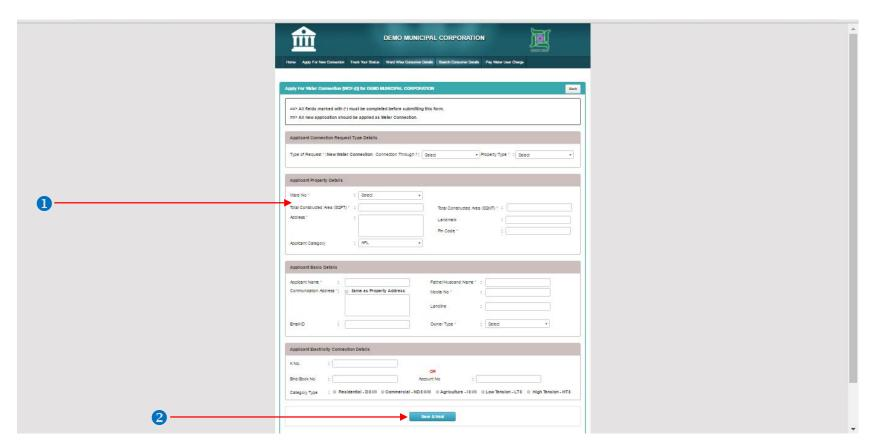
1 Click on Click here to apply for water connection for new industry.

ULB Selection...

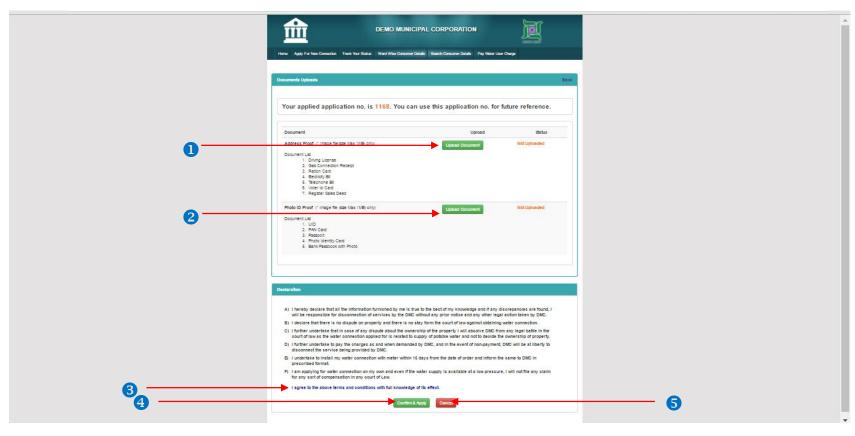


- Select the desired ULB from the options.
- Click on Submit button to get application of the selected ULB.

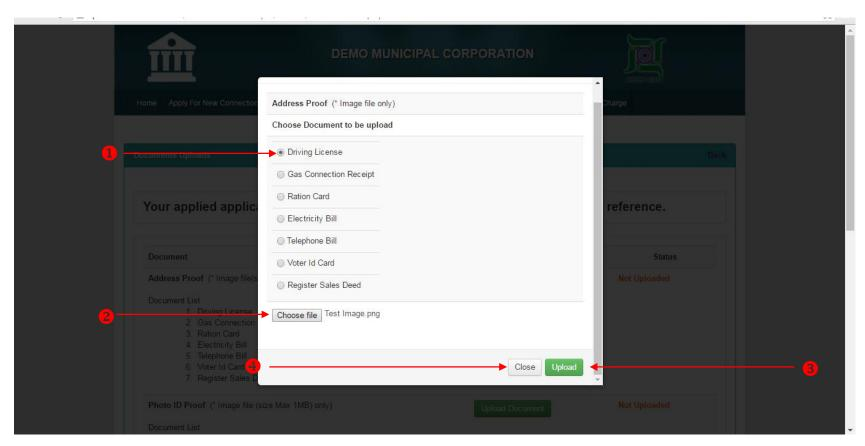
Application Form...



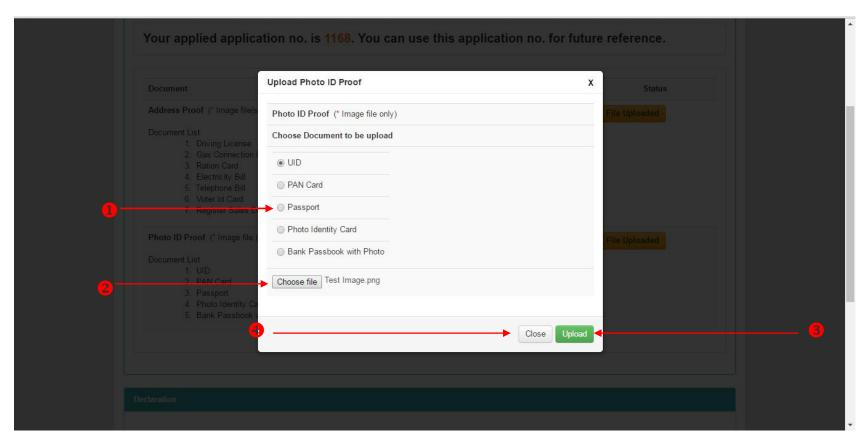
- 1 Fill up the required form for new connection.
- 2 Click Save & Next after completing the form.



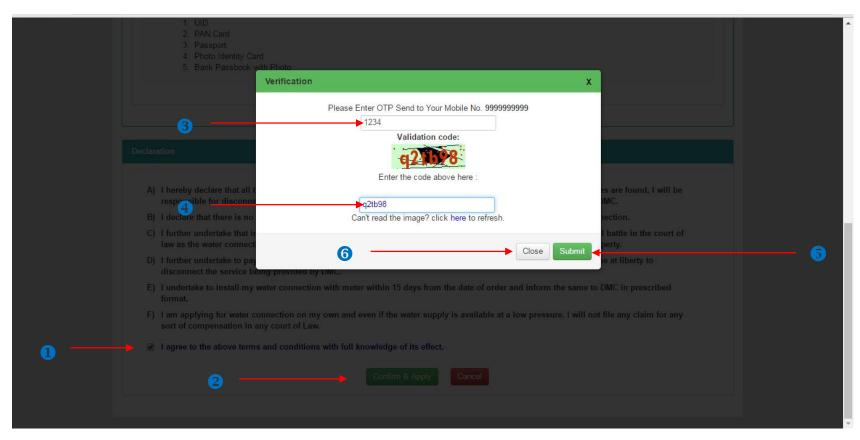
- 1 Upload any of the address proof given in the list in any image format by clicking Upload Document.
- 2 Upload any of the photo id proof given in the list in any image format by clicking Upload Document.
- 3 Click on the Checkbox of to agree to the above terms and conditions.
- 4 Click Confirm & Apply button to apply finally.
- 5 You may click Cancel button to postpone your application.



- 1 Click to select the desired address proof.
- 2 Click Choose file to upload its image.
- **3** Click Upload to save your file.
- 4 You may click Close to go back to previous menu.



- 1 Click to select the desired photo id proof.
- Click Choose file to upload its image.
- 3 Click Upload to save your file.
- 4 You may click Close to go back to previous menu.

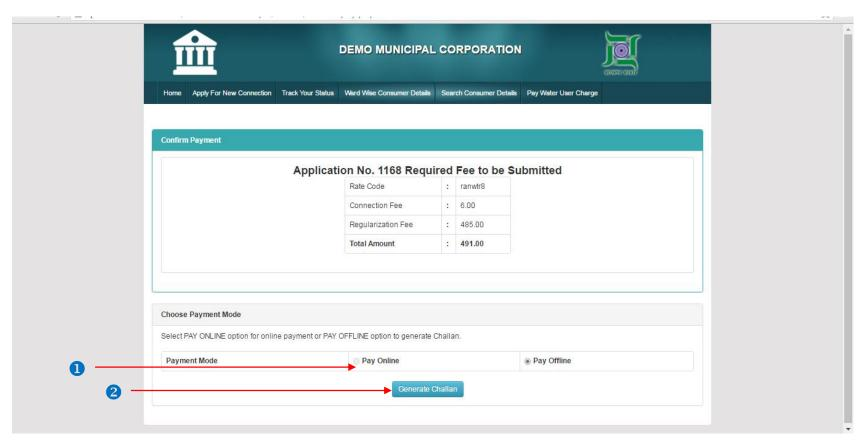


- 3 Enter the OTP received in the registered mobile number(3).
- Checking the dialog box to accept the T&Cs

4 Enter the validation code as shown in figure (4).

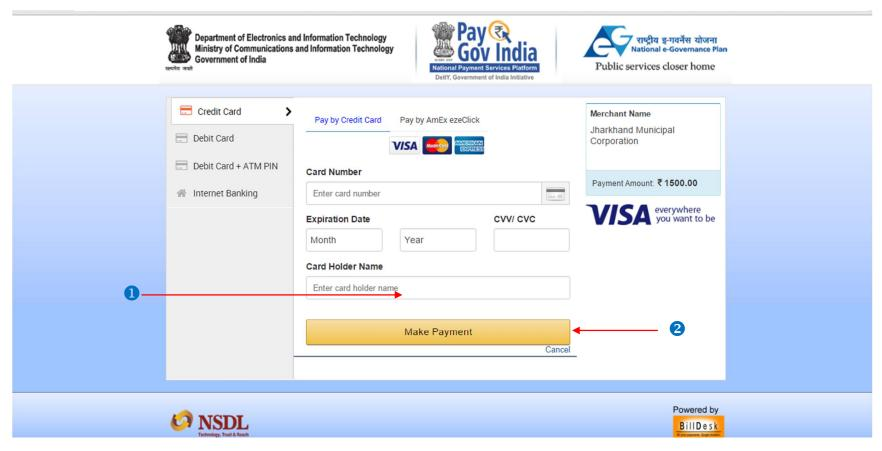
Click on " Confirm and apply" button

- 5 Click Submit to apply (5).
- 6 You may click Close to go back to previous menu(6).



- Select to choose your payment option.
- 2 Click on Generate Challan Button if Pay offline is selected / if Pay Online is selected, you proceed towards payment gateway.

Payment Gateway...



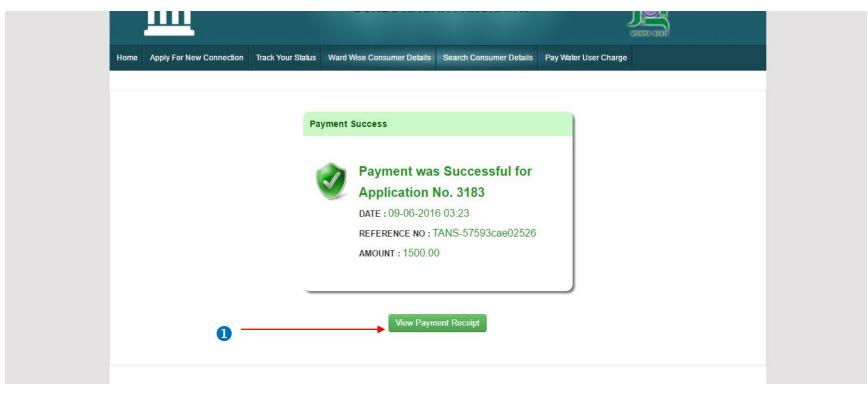
- 1 Clicking on the pay now redirects to a payment gateway, your can pay by any of the modes i.e credit, debit card etc. by giving the required details.
- 2 Click on Make Payment to proceed the payment.

Payment Gateway ...



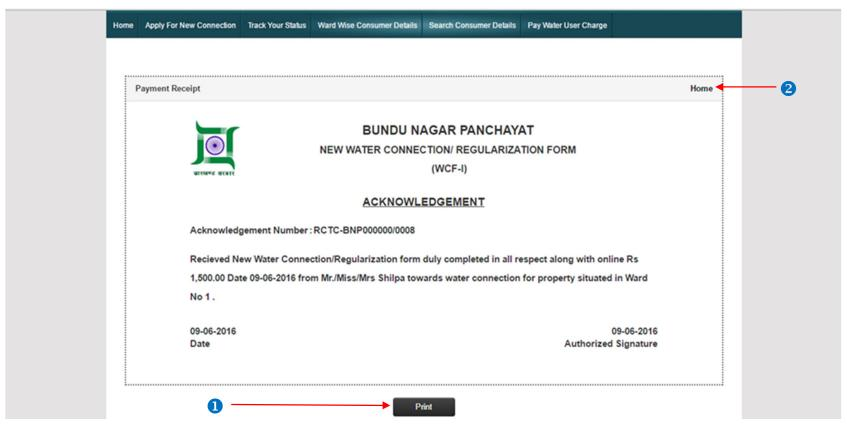
- Enter your secure PIN.
- 2 Click on Submit/ Cancel to proceed the payment or decline.

Payment Success...



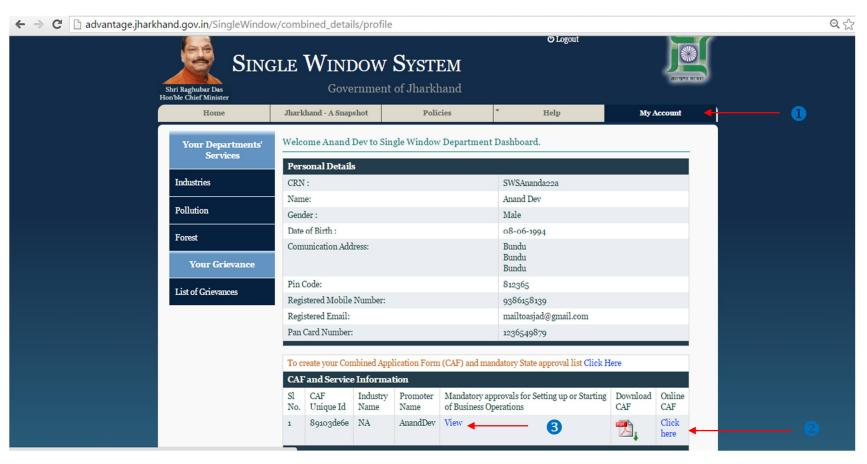
1 Click on View Payment Receipt to get the acknowledgement of the payment.

Payment Receipt...



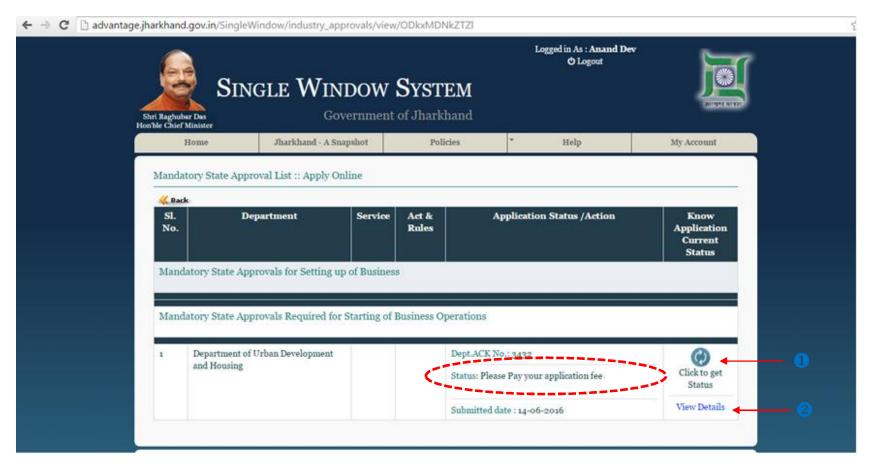
- 1 Click on Print button to print the payment receipt.
- 2 Click on Home to get back to home page.

Know Status: My Account...



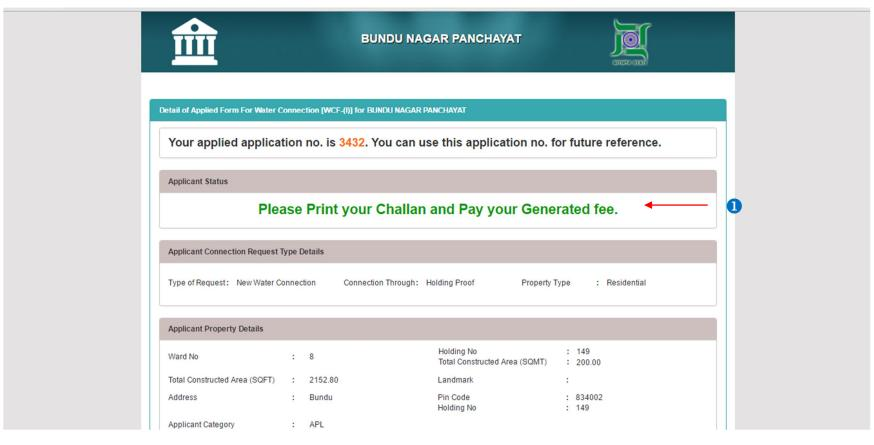
- Select My Account to view the list of application form.
- 2 Click on Click here button to track the status of the application.
- 3 Click on View to view the mandatory approval setups for individual CAF.

Online CAF...



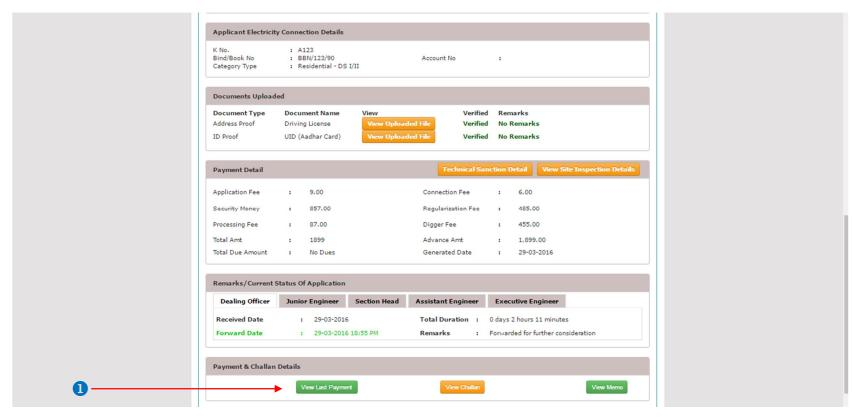
- 1 Click on "Click to get status" button to view the application status which gets updated on the Status area (rounded by red circle).
- 2 Click on "View Details" to view the application form status.

View status Details...part 1

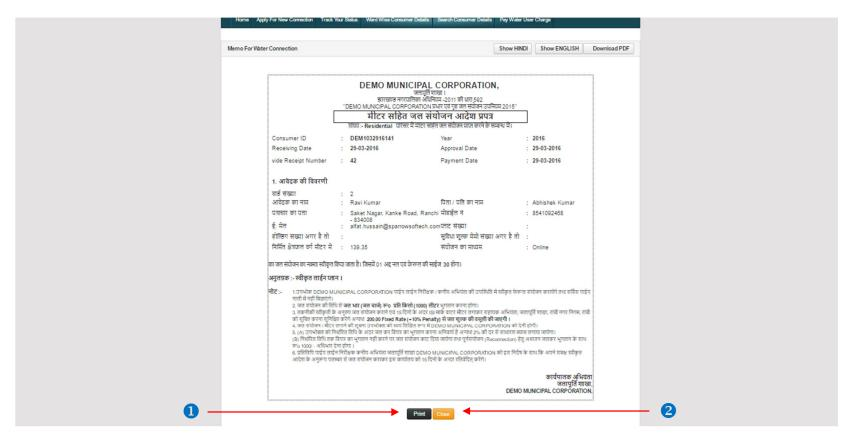


Details of application.

Download approved certificate (memo) – part 2



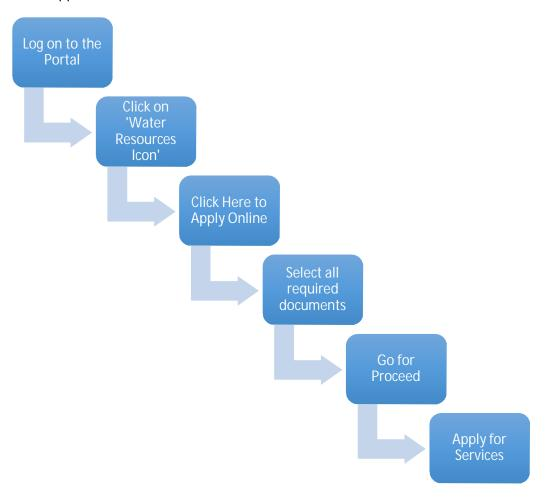
1 Click on View Last Payment/ View Challan/ View Memo to view the respective details. View memo is approved certificate here.



- Clicking on view memo gives
- 1 Click on Print button to print the memo.
- Click on Close button to decline.



Workflow of Application:



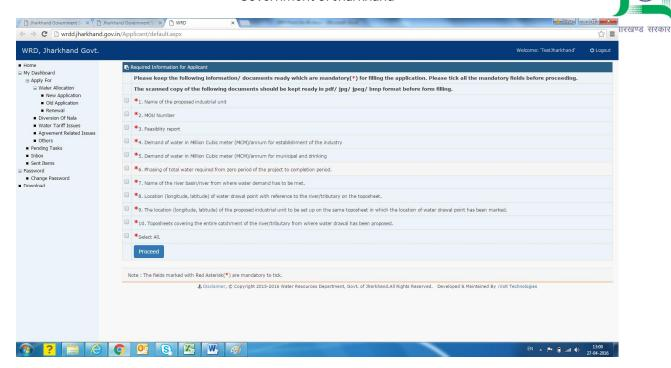
Screenshot:

Log on to the portal

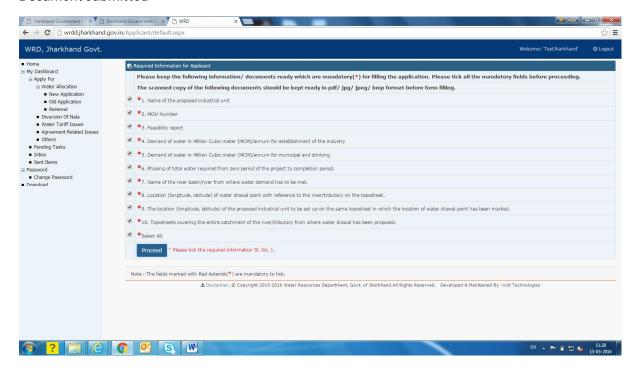




Documents submission

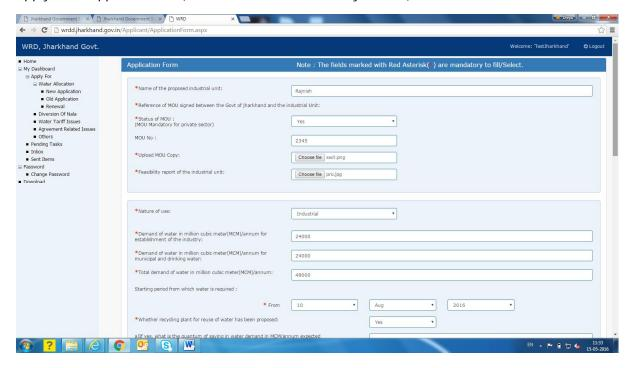


Document submitted

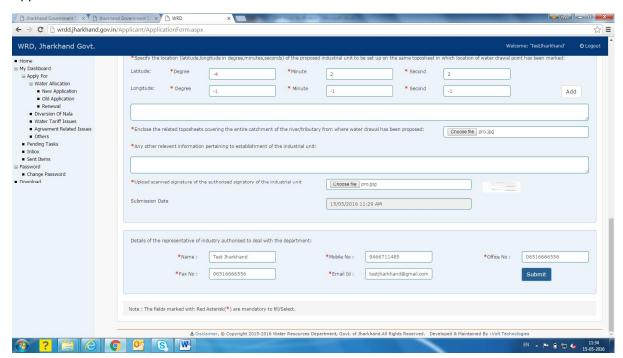




Apply in the application for (common information already filled in)

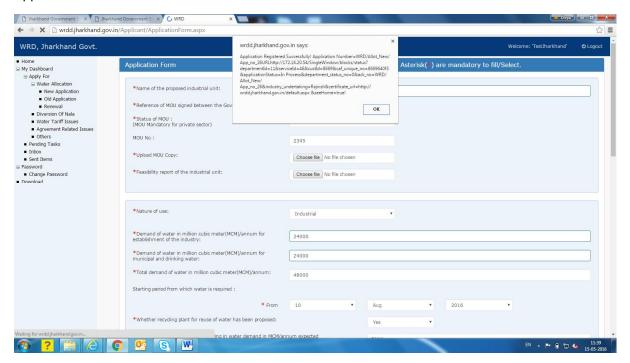


Application form continued....





Application form submission



Check Status on Single Window (Dummy)

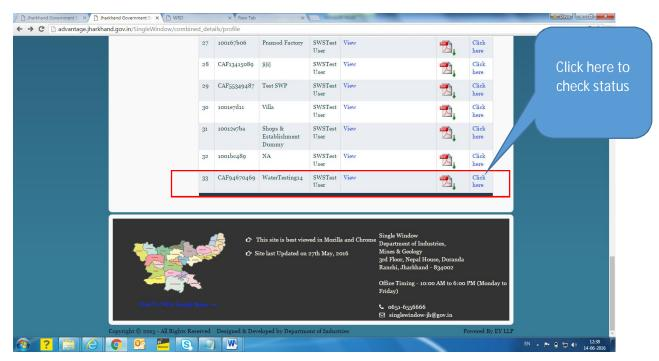
Login to Single Window

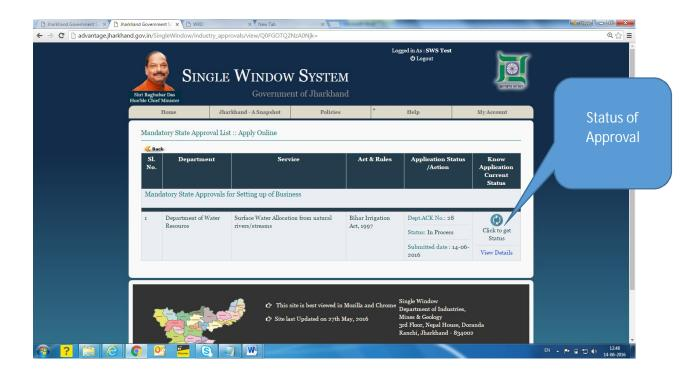
User ID: test

Password: SWS@aja964









Department of Urban Development and Housing Development & Department of Water Resource Government of Jharkhand



Used Case of Water Allocation (In Progress)

WRD Online Water allocation application report as on 07-06-2016

Sl.no	Application No.	Industry	Apply Date	Status	Name	Mobile No	Office No	Fax No	Email
1	WRD/Allot_New/A pp_no_27	NOAMUNDI IRON MINE	20/05/2016 01:18 PM	In Process	UTSAV KASHYAP	8092087043	8092087043	06596-290737	utsav.kashyap@ta tasteel.com